

Promoting wellness and recovery

Mike DeWine, Governor Lori Criss, Director


Adult Care Homes Operators' Training March 7, 2019

Ohio's Gambling Survey Data & Prevention/Awareness Efforts






- 1. FINDINGS: Ohio Gambling Survey – Round Two, Adult Data
- 2. Statewide Findings and OHYES! Youth Data
- 3. Community Prevention & Awareness-building
- 4. What's Next!









BE LIKE GERALD.

✓ TAKE THE QUIZ
 ✓ KNOW THE RISKS
 ✓ NEVER BORROW TO GAMBLE
 ✓ BOWL WITH FRIENDS

HOW?

CAMPAIGN GOAL

To create awareness of problem gambling across communities in Ohio, so that influencers and gamblers can understand what responsible gambling looks like; recognize the signs of high-risk gambling and addiction; and know how to get help for loved ones.

- Uses social norming science
- Developed as a public health campaign
- Targeted toward "influencers"
- Offers a "take the quiz" assessment



GAMBLING PROBLEM? 1-800-589-9966 BEFOREYOUBET.ORG


Populations of Focus 2013-2017

- Influencers: mom, dad, grandparents, sisters, brothers, friends, employers
- Young adult males 18-44 YO
- African-American males 18-44 YO
- ➢ Older adults
- Non-white populations





BE LIKE TODD. ✓ TAKE THE QUIZ ✓ KNOW THE RISKS ✓ PAY BILLS ✓ SHOOT HOOPS "Just lend me a little bit more. I feel lucky."



Phase Two Data Gathering 2016-17

- In 2016-17, undertook the Ohio Gambling Survey Round Two. 24,000+ surveys collected.
- Almost 1M adults (10.3%) at-risk; 0.9% problem gamblers. At-risk gambling doubled.
- Still less than national average of 1-2.2% PG.

	No Problem		em Low Risk		Problem	Total At- Risk/	
	Don't Gamble	Gamble	i ti ok	Risk		Problem	
2016-17	25.1%	64.6%	6.4%	3.0%	0.9%	10.3%	
2012	41.4%	53.0%	4.2%	1.1%	0.4%	5.7%	


Ohio: Rates of At-Risk/ Problem Gambling by Race, Ethnicity, and Age Group

Ohio	White/ Caucasian	African American	Other Race	Hispanic	Overall (age group)
18-24	12.0% (± 1.4%)	19.2% (± 5.4%)	14.1% (±4.2%)	15.0% (± 6.8%)	13.0% (± 1.3%)
25-44	11.0% (± 0.8%)	19.5% (± 3.3%)	12.8% (± 2.7%)	16.7% (± 4.0%)	12.3% (± 0.7%)
45-64	7.5% (±0.6%)	18.0% (± 3.1%)	10.5% (± 2.5%)	9.1% (± 3.6%)	8.9% (± 0.6%)
65+	6.5% (±0.7%)	20.5% (± 5.0%)	9.8% (± 3.6%)	20.3% (± 7.6%)	7.8% (± 0.7%)
Overall (race/ethnicity)	8.9% (± 0.4%)	19.1% (± 1.9%)	12.0% (± 1.6%)	14.1% (± 2.5%)	

± x% refers to margin of error, calculated at 95% confidence level. When the sample size is small, the margin of error can be large.



Statewide Populations of Focus 2018-20





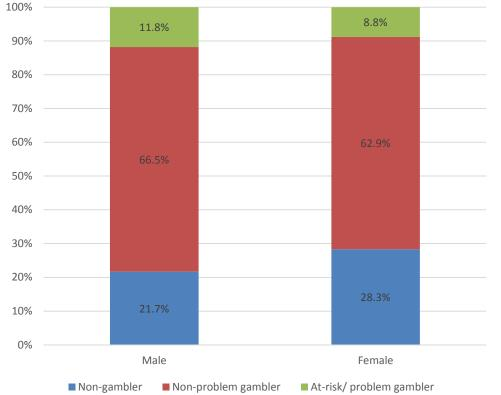
BE LIKE NINA. ✓ TAKE THE QUIZ ✓ KNOW THE RISKS ✓ SET LIMITS ✓ FOLLOW YOUR DREAMS

- Influencers: mom, dad, grandparents, sisters, brothers, friends, employers
- Young adult males 18-44 YO; most are HS and community college/technical school attendees
- African-American males 18-44 YO
- Older adults
- > Asian/Pacific Islander
- Hispanic ethnicity
- Rural women



GAMBLING PROBLEM? 1-800-589-9966 BEFOREYOUBET.ORG

Gambling Behavior by Gender



Gender and Gambling Behavior

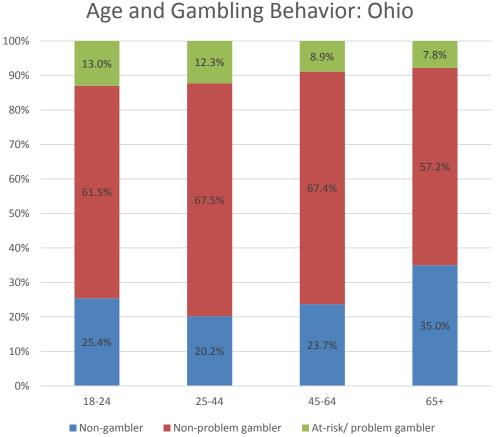
- Of the sample, 48.4% were male, and 51.6% were female*.
- Overall, men had a higher rate of atrisk/problem gambling (11.8%) than women (8.8%).



*Sample was weighted by gender, race, and age to closely reflect the population of each county.



Gambling Behavior by Age



- Age groups consisted of
 - 18-24 (12.1%)
 - 25-44 (32.1%)
 - 45-64 (35.2%)
 - 65+ (20.5%)*
- Young adults (18-24) had the highest rate of atrisk/problem gambling, followed by adults 25-44.
- Older adults (65+) had the highest rate of abstaining from gambling.



*Sample was weighted by gender, race, and age to closely reflect the population of each county.

I flickr

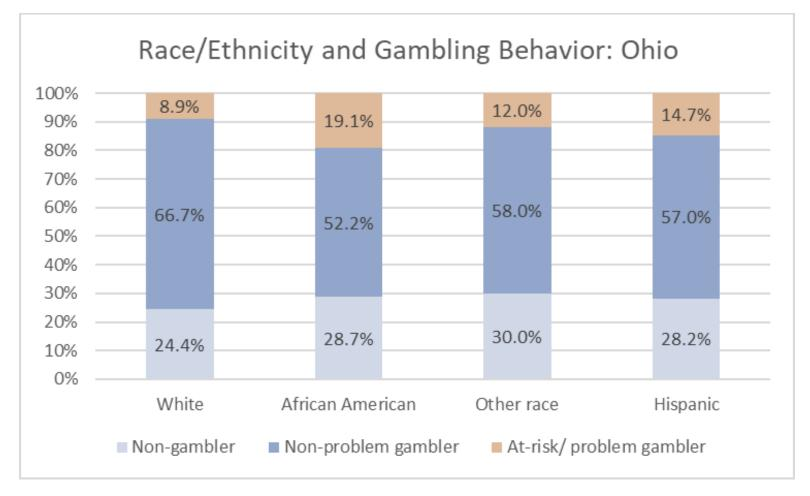
Ohio Healthy Youth Environments Survey

D	uring the past 12 months,	2016-17*
•	how often did you gamble money or personal items?	14.7%
•	have you ever hidden from family or friends any IOUs, money you've won or lost?	1.7%
•	have you ever lied to people important to you about how much you gamble?	1.2%
•	have you ever gambled more than you planned?	4.0%
•	have you ever felt bad about the amount you bet?	3.4%

*Significantly higher percentages of males and even higher stats for youth who are Transgender/ Gender Nonconforming.



Gambling Behavior by Race & Ethnicity



- "Other race" comprised Asian, American Indian and Alaska Native, Native Hawaiian and Pacific Islander, Other, and multi-race.
- African American and Hispanic ethnicity individuals had higher rates of atrisk/problem gambling than White and "Other race" individuals.

Gambling Behavior by Employment

100% 8.4% 8.3% 9.8% 12.1% 11.8% 12.8% 14.8% 90% 80% 70% 60% 50% 40% 30% 20% 10% 0% Full time Unemply, disabled Part time Unemployed Retired Homemaker Other Non-problem gambler At-risk/ problem gambler Non-gambler

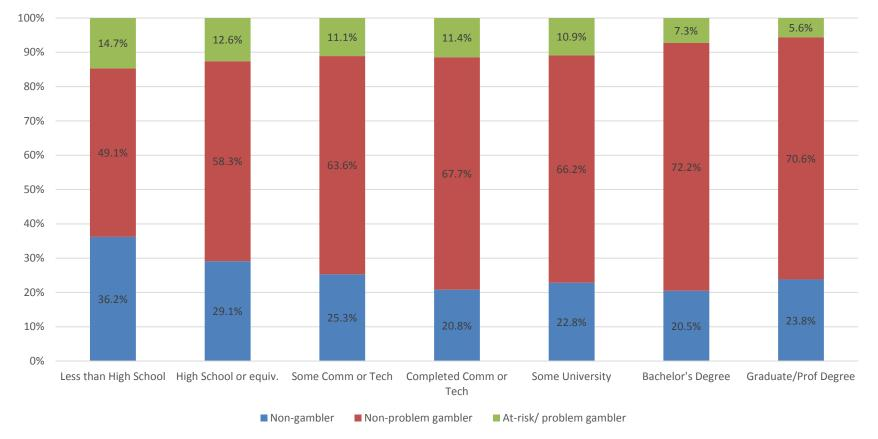
Employment and Gambling Behavior: Ohio



O flickr

You Tube

Gambling Behavior by Education Level



Level of Education and Gambling Behavior: Ohio



mha.ohio.gov • Connect with us:



I flickr

You Tube

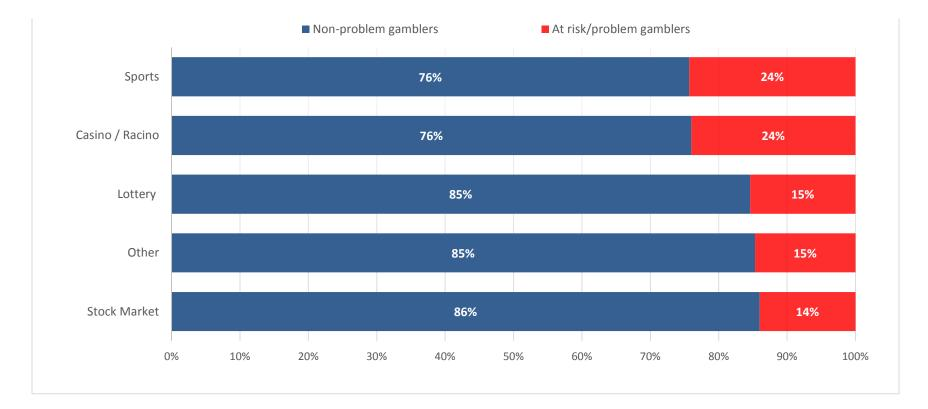
Type and Frequency of Gambling

- Participants were asked 22 questions about the specific types of gambling they might have participated in during the past 12 months.
- The types of gambling were grouped into categories:
 - Lottery gambling
 - \circ Casino gambling
 - Sports gambling
 - Stock market gambling
 - \circ Other gambling





Gambling & Problem Gambling by Type of Gambling, 2016-17





16

O flickr

You Tube

Family and Individual Correlates

- Family Correlates:
 - Family history of gambling problems
 - Family history of alcohol or drug problems
- Individual Correlates:
 - Alcohol or drug problem
 - Urge to drink after painful event
 - Urge to use drugs after painful event
 - Under a doctor's care due to stress
 - Serious depression





Family History of Alcohol or Drug Problem

 At-risk/problem gamblers were the most likely group to have someone else in their family with an alcohol or drug use problem.

STATEWIDE	Has anyone in your family EVER had an alcohol or drug problem?					
Gambling Status	Yes	Νο				
Non-Gambler	27.6%	72.4%				
Non-Problem Gambler	34.8%	65.2%				
At-Risk/Problem Gambler	47.6 %	52.4%				



flickr

Alcohol or Drug Problem

STATEWIDE	In the last 12 months, have you ever felt you might have an alcohol or drug problem?				
Gambling Status	Yes	Νο			
Non-Gambler	1.4%	98.6%			
Non-Problem Gambler	2.2%	97.8%			
At-Risk/Problem Gambler	6.8 %	93.2%			

STATEWIDE	In the last 12 months, if something painful happened in your life, did you have the urge to have a drink?					
Gambling Status	Yes	Νο				
Non-Gambler	14.5%	85.5%				
Non-Problem Gambler	22.6 %	77.4%				
At-Risk/Problem Gambler	35.1%	64.9%				





O flickr

You Tube

Under Doctor's Care Due to Stress

• At-risk/problem gamblers were the group most likely to report they were under a doctor's care due to stress.

STATEWIDE	In the last 12 months, have you been under a doctor's care because of physical or emotional problems brought on by stress?			
Gambling Status	Yes	Νο		
Non-Gambler	14.9%	85.1%		
Non-Problem Gambler	12.9%	87.1%		
At-Risk/Problem Gambler	19.8 %	80.2%		



O flickr

Serious Depression

• At-risk/problem gamblers were the group most likely to report being seriously depressed.

STATEWIDE	In the past 12 months, have you felt seriously depressed?				
Gambling Status	Yes	Νο			
Non-Gambler	15.0%	85.0%			
Non-Problem Gambler	14.2%	85.8%			
At-Risk/Problem Gambler	26.1 %	73.9%			



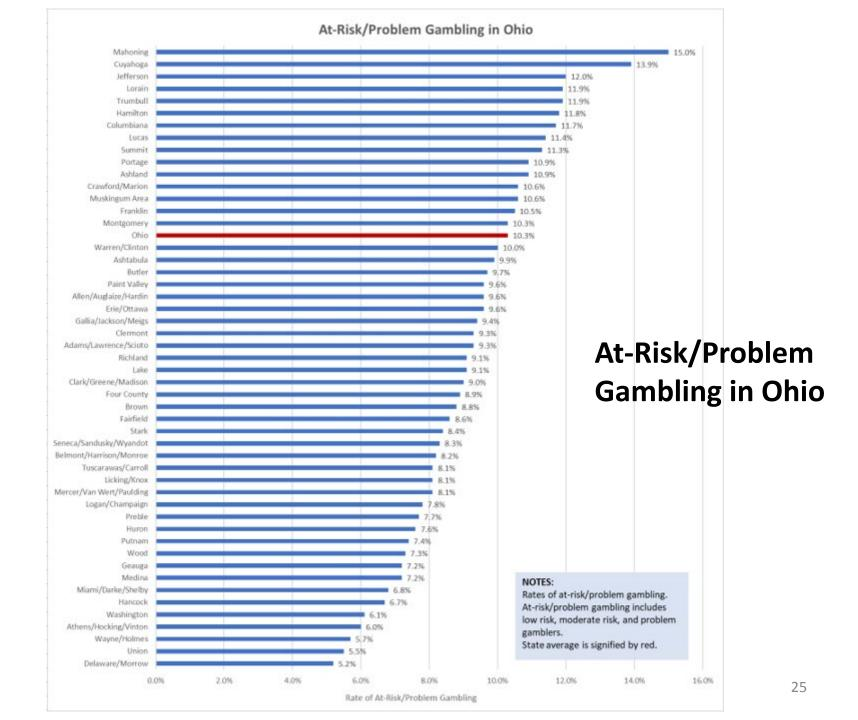
O flickr "Face it Dave, statistically speaking you're more likely to be killed by an alligator than you are to win the lottery!"

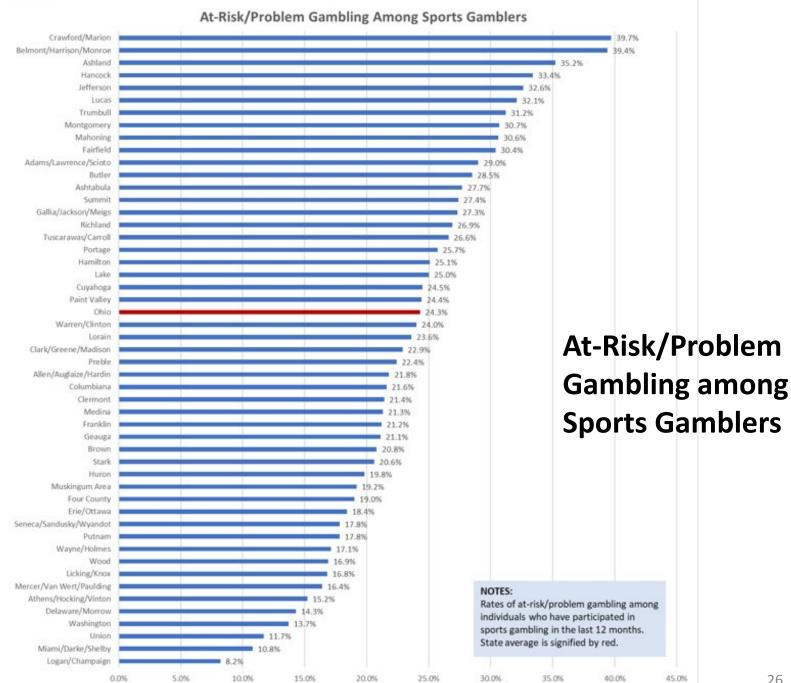


"Face it Dave, statistically speaking, you're more likely to be killed by an alligator than you are to win the lottery!"



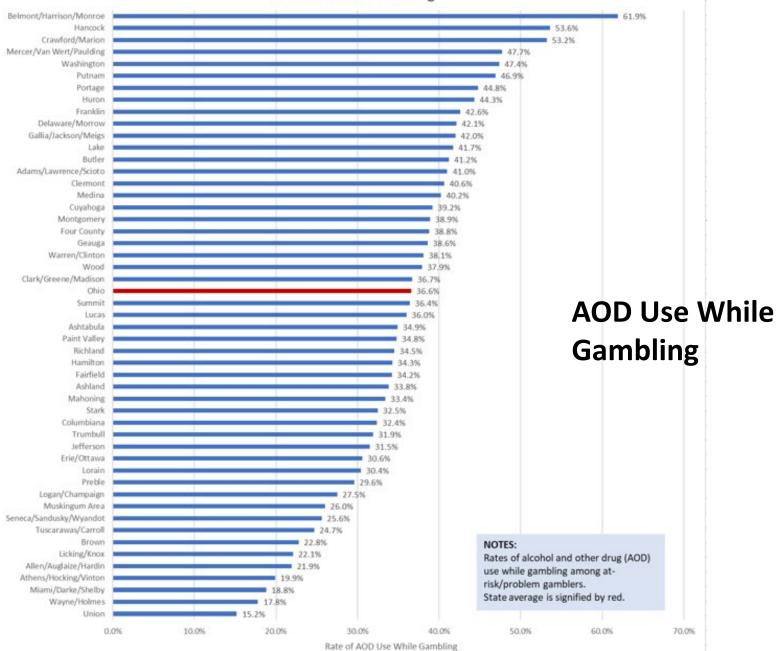
Creative Brings Data to Life: Gerald Spot





Rate of At-Risk/Problem Gambling Among Sports Gamblers





Ohio Healthy Youth Environments Survey

D	uring the past 12 months,	2016-17*
•	how often did you gamble money or personal items?	14.7%
•	have you ever hidden from family or friends any IOUs, money you've won or lost?	1.7%
•	have you ever lied to people important to you about how much you gamble?	1.2%
•	have you ever gambled more than you planned?	4.0%
•	have you ever felt bad about the amount you bet?	3.4%

*Significantly higher percentages of males and even higher stats for youth who are Transgender/ Gender Nonconforming.



What's Next? Adult to Youth Influencer Campaign

FOR:


Parents/

Caregivers

Educators

Youth

Coming This Month!



THE REALITY OF YOUTH GAMBLING What Parents Need to Know About Youth Gambling



 Have depression & anxiety issues


Know What the Young People in Your Life Are Doing

RAISING AWARENESS

Help stop problem gambling before it starts.

Have you heard of Loot Boxes? Your kids have. And it's just one more way that today's digital games simulate gambling. Change the Game was created to raise awareness of the sheer amount of gambling behaviors that our youth are being exposed to every single day.

OUR MISSION



ChangetheGameOhio.org

Implications

- The State of Ohio, the behavioral and physical healthcare systems must continue to focus on prevention and treatment of problem gambling across the lifespan.
- Outreach and education are vitally important for awareness of community resources and responsible gambling assistance.
- Outreach will build awareness of treatment options for Ohioans with gambling disorder; thus, bringing more people into treatment who can benefit.
- The gambling industry must continue to partner with the state and communities to ensure responsible gambling and that interventions occur when needed.





What's Next? Sports Gambling!

As Introduced

PASPA

 Off-Track Betting

 Legal Bookies/ Sportsbook

- Sports
 Wagers
- Phone Apps

132nd General Assembly

Regular Session

2017-2018

S. B. No. 316

Senators Eklund, O'Brien

Cosponsors: Senators Gardner, Schiavoni, Yuko

A BILL

To express the intent of the General Assembly to develop and enact legislation legalizing sports wagering.

BE IT ENACTED BY THE GENERAL ASSEMBLY OF THE STATE OF OHIO:

Section 1. It is the intent of the General Assembly to develop and enact legislation legalizing sports wagering.

What's Next? Sports Gambling!

• Online Sports Betting

9-30-18

1:00 PM

9-30-18

1:00 PM

Houston Texans

Indianapolis Colts

Cincinnati Bengals

Atlanta Falcons

 NFL, NCAAF, NBA, NCAAB, Soccer, NHL, MMA, Boxing, MLB, Golf, Tennis, CFL, Motor Racing, Horses, Politics, Rugby, etc.

sportsbook.ag	sports li	LIVE CASINO	Poker Hoi	ORSES PROMOS	CONTESTS	DEPOSIT			1	æ
BETTING TRENDS		NFL TRENDS								
NFL			VII	KINGS		9-27-18 8:20 PM				
NCAAF			MINNE		30	<money></money>	-280	LOS ANGEI	ES F	AM
NBA				37%			63%			
NCAAB			DUIT		efined					
SOCCER - EPL				6.5	i (even)	<side></side>	-6.5 (-120)			
SOCCER - UEFA				41%	6		59%			
NHL			n.	04	9.0 (-115)	<total></total>	U 49.0 (-105)			
ММА				63%	6		37%			and the second
BOXING			- The shines					Z	sumption-	
MLB		DATE		TEAMS	MON	IEY	SIDE	TOTAL		
		9-27-18 8:20 PM		sota Vikings ngeles Rams	<u>+230</u> -280	0 <u>6</u> 0 -6		<u>0 49.0 (-115)</u> <u>J 49.0 (-105)</u>	II VIEW MAT	гсн
		9-30-18 1:00 PM		Dolphins England Patriots	<u>+230</u> -280	<u>0</u> 7.0 <u>-7</u>	<u>.0 (+105)</u> 7 <u>.0 (+105)</u>	<u>0 47.5</u> <u>U 47.5</u>		гсн

-120

+185

-220

1.5

-1.5

5.0 (-105)

-5.0 (-105)

O 47.0

U 47.0

0 51.5 (-115)

U 51.5 (-105)

I VIEW MATCH

I VIEW MATCH

ALWAYS LOOK FOR A HOOK:

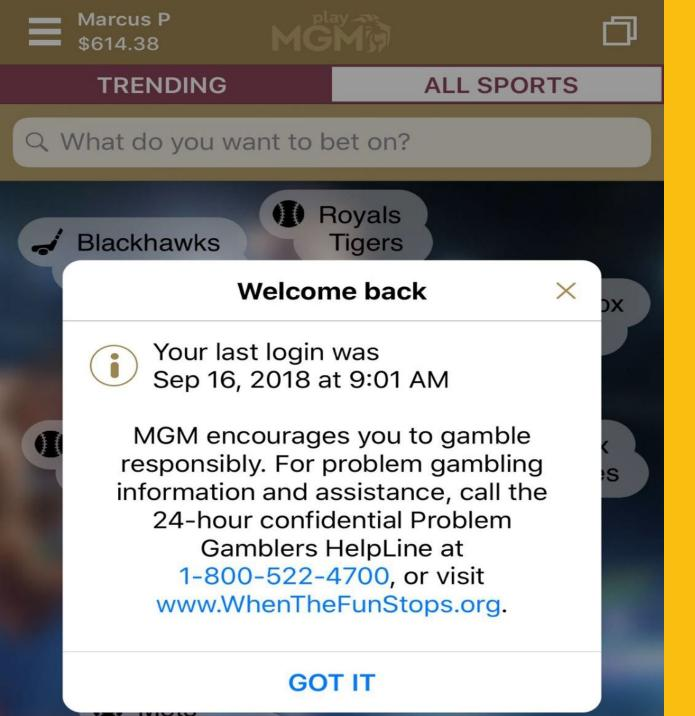
From NBC News May 31, 2018

Gambling growth in U.K. And Wayne Shaw, a 280-pound substitute goalkeeper for part-timers Sutton United, became a cult figure during a game against Premier League club Arsenal when he was caught on camera eating pie – an incident that became known as "Piegate."



Sutton United player Wayne Shaw eats a pie during a match against Arsenal on Feb. 20, 2017. Andrew Couldridge / Reuters file

However, the gambling brand Sun Bets had sponsored Sutton for the game, and offered its customers a novelty bet on whether or not Shaw would eat pie during the game.



- Online Sports Gambling with MGM
- Promotes a Helpline # & website
- Requires interaction with message – i.e. clicking "Got It."

sportsbook.ag

CASINO POKER

HORSES PROMOS

CONTESTS DEPOSIT

Sports Search	Q
CASHOUT	~
PARLAY BOOSTERS	~
PARLAY CARDS	~
LIVE BETTING	~
NFL	~
NCAA FOOTBALL	~
MLB	~
CFL	~
AFL	~
NBA	~
TENNIS	~
SOCCER	~
GOLF	~
UFC/MMA	~
BOXING	~
MOTOR RACING	~
NHL	~
NCAAB	~
HORSES	~
POLITICS	~
2020 US President	
2020 US Party to Win	
UK Politics - Next Election Winner	

2020 US PRESIDENT UPDATE	American (+150)
2020 US Presidential Election - Odds to win the 2020 Electoral Vote (All Bets Action) - November 03, 2020 12:00 EST IF Sort A-Z	Li Sort By Odds
Donald Trump	+180
Bernie Sanders	+800
Joe Biden	+1000
Elizabeth Warren	+2000
Kamala Harris	+2000
Mike Pence	+3000
Beto ORourke	+4000
Cory Booker	+4000
Deval Patrick	+4000
Kirsten Gillibrand	+4000
Tulsi Gabbard	



www.beforeyoubet.org 1-800-589-9966



Promoting wellness and recovery

John R. Kasich, Governor Tracy J. Plouck, Director



Stacey Frohnapfel-Hasson, MPA, OCPC <u>Stacey.Frohnapfel@mha.ohio.gov</u>

Scott Anderson, LICDC <u>Scott.Anderson@mha.ohio.gov</u>

